

TRUCK-X5 System Controller



- Weighing Controller for truck scale applications
- Compact, comfortable, fast
- Easy operator interface
- Charging with Set-point automatic and manuel
- Report database to PC
- Comfortable management of database for vehicles, products and addresses
- Comprehensive Statistics
- Internal Alibi-Memory
- Configurable procedures

Now more than ever, process monitoring is a crucial factor for success in the overall industrial process. For example, quick identification of every movement of people and goods as well as incoming and outgoing transport units provides better transparency and effectiveness. Until now, methods for monitoring the operation of weighbridges were too slow to keep pace with the fast movement of goods. This also applied to the processing and recording of relevant data such as, incoming weight, outgoing weight, truck code, site of delivery, customer's name and address.

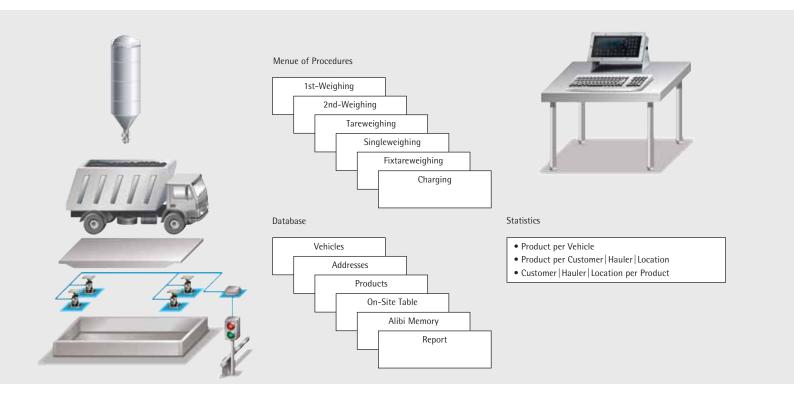
The TRUCK-X5 controller greatly facilitates process monitoring and speeds up data handling enormously.

The TRUCK-X5 controller with the implemented application software fulfills the basic requirements for effective data gathering with weighbridges. With this solution, the weighbridge is operated with a single controller only.

The controller includes the following standard functions:

- 1. Database with truck, product, address and on-site table, reports
- Functions like 1st-Weighing, 2nd-Weighing, Tare-Weighing and Single-Weighing, Charging
- 3. Control of barrier | traffic-light
- 4. Internal Alibi-Memory
- 5. Statistics

The TRUCK-X5 is operated with soft-keys on the front panel or an external keyboard connected to the controller.



To combine all current functions for truck scale applications in one device only was the challenge for developing the TRUCK-X5 controller.

Load-cell connection

Sartorius developed especially for truck scale applications the load cell PR 6221 with impedance of 1080 Ω so 10 load cells can be driven without external power supply. The power supply of the TRUCK-X5 can drive up to 8 load cells with 650 Ω due to the minimum impedance of 75 Ω .

Functions

The above graphic shows the basic functions of the TRUCK-X5 controller. Beside that following parameters are configurable:

- Period of statistic depending on memory space
- Date time format
- Number of printer (3)
- Number of ticket copies
- Way of data input
- User management in 3 levels
- User specific PIN
- Control of traffic light | barrier
- Identification of weighbridge
- PrintlayoutsLimits

Alibi-Memory

The TRUCK-X5 has an internal alibi memory with W&M approval. The size will be determined during commissioning. Guideline for the size is the number of weighing performed in approx. 90 calendar days. Once the database is generated you can search the saved data

- Weight
- Date Time
- Sequence number with a filter if date, period or sequence number is matching.

Database

Each weighing procedure finalized on the platform will be entered to the report database with all relevant data. The data transmission to a PC take place cyclewise by means of the Powertool 'Accesslt'.

The tables in the database

- Truck with the fields 'Ident' 'Trucknumber'
- 'Tareweight with user'
- Product with the fields 'Ident' 'Name'
- 'Intake | Outtake Quantity'
- Address with the fields 'Ident'
- 'Name'
- 'Address line1-3'

can be edited to enter a new record, to modify an existing record or to delete a record. The address table contains customers as well as hauler and destinations. The use determines what exactly it is. New records can be added dynamically during a measurement.

Data for Tickets	First	Second	Tare	Fixtare	Single
valid date / time	√	√	✓	√	✓
Order number	1	2	2	-	-
Number of ticket	√	√	√	✓	√
Weight / date / time first weighing	√	√	3	√	√
Weight / date / time second weighing	-	√	√	-	-
1 st Weighing – 2 nd Weighing	-	√	√		-
Operator	√	√	√	√	√
Vehicle identification	✓	√	√	√	4
Product name	1	_	2	-	-
Totaliser for Intake / Outtake	1	2	2	-	-
Customer Name	1	2	2	-	-
Customer address	'			-	-
Hauler name	1	2	2	-	-
Hauler address			_	-	-
Destination	1	2	2	-	-
Description destination				-	-
Comment lines	1	2	2	-	-
fixed text	√	√	√	✓	✓
Remarks 1: if configured and recorded 2: if configured 3: = Tare 4: only name, no II)				

2nd Weighing Ticket

Ticket: User:	8 Kowal:	sky	Weigh	oridge :
Customer:	Meyer			
		tion 1		
		tristre	et 10	
	9876	own		
Order:	123			
from/to:	Plant	3		
	Indust	ri-are	ea.	
Hauler:	Vielt			
Truck:	WL-JD	960		
Product:	Water			
2002.01.18				
First Weigh	t:	A	<20.65	kg>
2002.01.18	16-17-19			
Second Weigh		A	<10.09	kas
become mergi				ng.
Net:		A	<10.56	kg>
Comments				

Protocols of Statistic

Truck: WL-JD 960		2002.01.18	
Product	Intake	Outtake	Balance
Water	10.56 kg	89.91 kg	-79.35 kg

Product: Water			2002.	01.29 .	2002.0	1.29
Customer	In	take	0	uttake	Bal	ance
Jones	00.00	kg	00.7	2 kg	-00.72	kg
	200.00		00.0		+200.00	



Label (designed with NiceLabelExpress)

Security

With the user management and the use of PIN assigned to each operator the access to the operation is protected in a reasonable way. The integral concept with components of the brand Sartorius for weighbridge applications offers the highest possible protection against damages by over-voltage.

Control I O's

By means of the digital | 0 card with 4 inputs and 4 outputs a choice of four predefined PLC programs can be activated to control a traffic light or barrier in accordance to the weighing procedure. Further settings i.e. of the coarse | fine outputs is made with the 1/0 configuration.

Printer

The configuration menu allows the routing of printouts up to three different printers.

- Log-printer
- A one line printout will be generated, which is also accepted as alibi printout for W&M purposes.
- Database statistic printer
 The listing of database and statistic reports
 can be printed with this device.
- Ticket-printer
 The weighing tickets are assigned to this printer. The printouts are defined with a width of 35 characters

Print-Layout

The predefined layouts can be redesigned with two different tools.

- 1. Nice-Label Express
- 2. During configuration at the front-panel
- 3. Programming tool PR 1750 for OEM's

X5 PowerTools (Option)

The powertools are a collection of powerful programs to speed-up commissioning:

FlashIt

for download of programs

Lavoutlt

driver for NiceLabelExpress

DisplayIt

let your PC take control of your TRUCK-X5

Translatelt

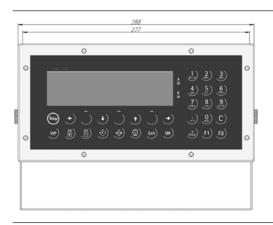
for simple editing of language tables

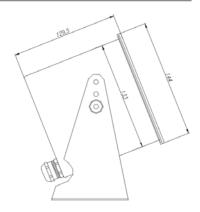
RecoverIt

saves the complete configuration on your PC.

AccessIt

direct access to the database of your controller for PC editing and downloading.





Order information

Туре	Description	Order numbers	
PR 5610/10	TRUCK-X5 230 V	9405 156 10101	
PR 5610/11	TRUCK-X5 24 V _{AC/DC}	9405 156 10111	
PR 5610/12	TRUCK-X5 ATEX 2/22+ FM Cl 1/ Div 2 (230 V)	9405 156 10121	
PR 5610/122	TRUCK-X5 ATEX 2/22+ FM Cl 1/ Div 2 (115 V)	9405 156 10122	
PR 5610/13	TRUCK-X5 ATEX 2/22+ FM Cl 1/ Div 2 (24 V)	9405 156 10131	
Options			
PR 1713/05	RAM Memory Extension 1 MB	9405 317 13051	included
PR 1799/99	W&M Approval Labels (1 set)	9405 317 99991	
PR 8901/81	Internal Alibi Memory (Licence)	9405 389 01811	included
PR 8001/01	X-Family PowerTools	9405 380 01011	
PR 1713/31	Extended EW Commands	9405 317 13311	
PR 1792/20	AccessIt Licence	9405 317 92201	
PR 1713/91	Panel Mounting kit	9405 317 13911	
PR 1792/13	OPC Server Licence	9405 317 92131	
			SLOT 1 2 3 4
PR 1713/04	Serial interface card (RS232 485)	9405 317 13041	SLOT 1 2 3 4 0 x 0
PR 1713/04 PR 1713/06	Serial interface card (RS232 485) Analogue Output 0 4-20 mA	9405 317 13041 9405 317 13061	
	` ' '		0 X 0
PR 1713/06	Analogue Output 0 4-20 mA	9405 317 13061	0 X 0 * 0 0 0
PR 1713/06 PR 1713/07	Analogue Output 0 4-20 mA 1 Analogue Output 4 Analogue Input	9405 317 13061 9405 317 13071	* 0 0 0 * 0 0 0
PR 1713/06 PR 1713/07 PR 1713/08	Analogue Output 0 4-20 mA 1 Analogue Output 4 Analogue Input BCD 24 out, 1 in Digital 4 In- 4 Output, Opto Opto	9405 317 13061 9405 317 13071 9405 317 13081	* 0 0 0 * 0 0 0
PR 1713/06 PR 1713/07 PR 1713/08 PR 1713/12	Analogue Output 0 4-20 mA 1 Analogue Output 4 Analogue Input BCD 24 out, 1 in Digital 4 In- 4 Output, Opto Opto Output: 31 V, 25 mA	9405 317 13061 9405 317 13071 9405 317 13081 9405 317 13121	* 0 0 0 * 0 0 0 0 0 0
PR 1713/06 PR 1713/07 PR 1713/08 PR 1713/12 PR 1713/13	Analogue Output 0 4-20 mA 1 Analogue Output 4 Analogue Input BCD 24 out, 1 in Digital 4 In- 4 Output, Opto Opto Output: 31 V, 25 mA DIOS-Master (add. Software required) Digital 4 In- 4 Output, Opto Relais	9405 317 13061 9405 317 13071 9405 317 13081 9405 317 13121 9405 317 13131	* 0 0 0 * 0 0 0 0 0 0
PR 1713/06 PR 1713/07 PR 1713/08 PR 1713/12 PR 1713/13 PR 1713/15	Analogue Output 0 4-20 mA 1 Analogue Output 4 Analogue Input BCD 24 out, 1 in Digital 4 In- 4 Output, Opto Opto Output: 31 V, 25 mA DIOS-Master (add. Software required) Digital 4 In- 4 Output, Opto Relais Output: 24 V, 1 A Digital 6 In- 8 Output, Opto Opto	9405 317 13061 9405 317 13071 9405 317 13081 9405 317 13121 9405 317 13131 9405 317 13151	0 X 0 * 0 0 0 * 0 0 0 0 0 0 X 0 0
PR 1713/06 PR 1713/07 PR 1713/08 PR 1713/12 PR 1713/13 PR 1713/15 PR 1713/17	Analogue Output 0 4-20 mA 1 Analogue Output 4 Analogue Input BCD 24 out, 1 in Digital 4 In- 4 Output, Opto Opto Output: 31 V, 25 mA DIOS-Master (add. Software required) Digital 4 In- 4 Output, Opto Relais Output: 24 V, 1 A Digital 6 In- 8 Output, Opto Opto Output: 31 V, 25 mA	9405 317 13061 9405 317 13071 9405 317 13081 9405 317 13121 9405 317 13131 9405 317 13151 9405 317 13171	0 X 0 * 0 0 0 * 0 0 0 0 0 0 X 0 0
PR 1713/06 PR 1713/07 PR 1713/08 PR 1713/12 PR 1713/13 PR 1713/15 PR 1713/17	Analogue Output 0 4-20 mA 1 Analogue Output 4 Analogue Input BCD 24 out, 1 in Digital 4 In- 4 Output, Opto Opto Output: 31 V, 25 mA DIOS-Master (add. Software required) Digital 4 In- 4 Output, Opto Relais Output: 24 V, 1 A Digital 6 In- 8 Output, Opto Opto Output: 31 V, 25 mA Profibus-DP interface	9405 317 13061 9405 317 13071 9405 317 13081 9405 317 13121 9405 317 13131 9405 317 13151 9405 317 13171 9405 317 21111	0 X 0 * 0 0 0 * 0 0 0 0 0 0 X 0 0 0 0 0

o = optional, x = included in delivery

The documentation will be delivered on a CD, a paper version can be ordered separately.

Specifications subject to change without notice. Printed in Germany. n/sart · C Publication No.: HPR2025-e10101 Order No.: 9498 756 10101 Version 04.2010

Power supply

115/230 V_{AC} 50-60 Hz or 24 $V_{\text{AC/DC}}$ Max. 14.5 W/19 VA

Housing

Stainless steel DIN 1.43 01 (B.S. 304) Ingress Protection: IP65 eq. to (NEMA: 4X)

Display

7-Digit plus status symbols text: 2 lines, 20 characters

Interface

Bi-directional serial interfaces RS232; user selectable protocols: Keyboard connector, Remote Display, Printer, XON, Jbus, XBPI, ModBus, Dust 3964R

Linearity

< 0.007 %

Resolution

Max. 330,000 div. (internal) $\hat{=}$ 0.11 μ V/d Usable stepwidth 0.4 μ V/d

Accuracy

5000 e class III acc. to EN 45 501; OIML R 76 min. verification interval 1.0 μ V/e;

Load cell input

6- or 4-wire Load cell supply: 12 V Impedance: min. 75 Ω ,

Measuring principle

Ratiometric integrating A | D converter Conversion time: 50 ms Update rate: 50 ms to 2 s Digital filter: 0.1 to 5 Hz

Input signal range

Net range 2.4 mV to 36 mV (for 100% maximum capacity) Deadload range: 0...33.6 mV

Temperature influence

Live zero Tk $_{\circ}$: <0.1 μ V/K RTI Span TK $_{spn}$: <0.006%/10 K

Environmental conditions

Temperatur range***

Operation: $-10 \,^{\circ}\text{C}$ to $+40 \,^{\circ}\text{C}$ Storage: $-40 \,^{\circ}\text{C}$ to $+70 \,^{\circ}\text{C}$

Conformity:

NAMUR, CÉ ATEX Zone 2/22 FM Class 1 | Div2

Weight

net: 3.5 kg gross: 5 kg

Sartorius Mechatronics T&H GmbH Meiendorfer Strasse 205 22145 Hamburg, Germany

Phone +49.40.67960.303 Fax +49.40.67960.383

info.mechatronics@sartorius.com www.sartorius-mechatronics.com

^{*} max. 1 Analogue Output Card

^{***} The temperatur range for operation can be extended if the number of installed option cards is limited. (Temperature specification on request.)