

- 316L SS Pressure Sensor
- **High Pressure**
- 0 100mV Output
- **Absolute and Sealed Gage**

DESCRIPTION

The Model 89 UltraStable™ is a small profile, media compatible, piezoresistive silicon pressure sensor packaged in a 316L stainless steel housing. The Model 89 UltraStable™ features 5/16-32 UNEF threads and can be welded in place. It can also be packaged in a variety of threaded fittings such as 1/4 and 1/8NPT, 1/4BSP as well as custom process fittings. Contact factory for threaded fitting options.

The Model 89 UltraStable™ is designed for high pressure OEM applications where compatibility with corrosive media is required. The sensing package utilizes silicon oil to transfer pressure from the 316L stainless steel diaphragm to the sensing element. For devices with leads, please see uncompensated datasheet.

FEATURES

- Threaded Process Fittings or O-Ring Mount
- -40°C to +125°C Operating Temperature Range
- ±0.25% Pressure Non Linearity
- Solid State Reliability

APPLICATIONS

- Hydraulic Controls
- Process Control
- **Pressure Calibrators**
- Refrigeration/Compressors

STANDARD RANGES

Range	psia	psis
0 to 1000	•	•
0 to 3000	•	•
0 to 5000	•	•



Model 89 UltraStableTM (Compensated)

PERFORMANCE SPECIFICATIONS

Supply Current: 1.5mA

Ambient Temperature: 25°C (unless otherwise specified)

PARAMETERS	MIN	TYP	MAX	UNITS	NOTES
Full Scale Output Span	75	125	210	mV	1
Zero Pressure Output	-1.0		1.0	mV	
Pressure Non Linearity	-0.25		0.25	%Span	2
Pressure Hysteresis	-0.1		0.1	%Span	
Input Resistance	3000	4000	5000	Ω	
Output Resistance	4000		6000	Ω	
Temperature Error – Span	-0.75		0.75	%Span	3
Temperature Error – Zero	-0.75		0.75	%Span	3
Thermal Hysteresis – Span	-0.25		0.25	%Span	3
Thermal Hysteresis – Zero	025		0.25	%Span	3
Long Term Stability – Zero/Span		±0.1		%Span/yr	
Supply Current	0.5	1.5	2.0	mA	
Output Load Resistance	5			ΜΩ	4
Insulation Resistance (50Vdc)	50			ΜΩ	5
Pressure Overload			3X	Rated	6
Pressure Burst			4X	Rated	7
Operating Temperature	-40		+125	°C	8
Compensated Temperature Range	-20		+85	°C	3
Storage Temperature	-50		+125	°C	8
Weight			9	grams	
Media – Pressure Port	Liquids and Gas	ses compatible wi	th 316/316L Stainl	ess Steel	

Notes

- 1. Calculated at FSP, 3000psi and 5000psi parts are tested at 2500psi.
- Best fit straight line between 0 and FSP.
- 3. Over the compensated temperature range with respect to +25°C.
- 4. Load resistance to reduce measurement errors due to output loading.
- Between case and sensing element.
- 6. 3X or 10,000psi, whichever is less.
- 7. The maximum pressure that can be applied to a transducer without rupture of either the sensing element or transducer.
- 8. Maximum temperature range for this product with standard cable and connector is -20°C to +105°C.

89 Compensated UltraStableTM

0409

measurement

DIMENSIONS

DIMENSIONS ARE IN INCHES [mm]

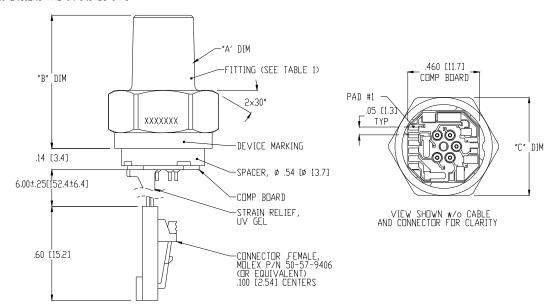
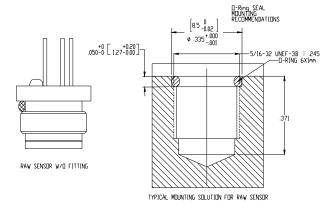
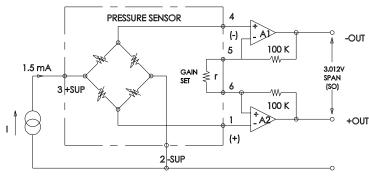


TABLE 1: FITTING DIMENSION				
FITTING TYPE	"A" DIM	"B" DIM	"C" DIM	
1	1/4-18 NPT	.93[23.6]	7/8 [22.2] HEX	
2	1/8-27 NPT	.91[23.1]	7/8 [22.2] HEX	
3	7/16-20 UNF	.77[19.6]	7/8 [22.2] HEX	
4	1/4-18 NPT	.82[20.8]	5/8 [15.9] HEX	
5	1/4-19 BSP	.82[20.8]	3/4 [19.0] HEX	
8	1/8-27 NPT	.69[17.5]	5/8 [15.9] HEX	
9	1/4-19 BSP	.89[22.6]	7/8 [22.2] HEX	

NOTE : FITTING TYPE "4" ASSEMBLY SHOWN ALL DIMS ARE FOR REFERENCE ONLY



CONNECTIONS

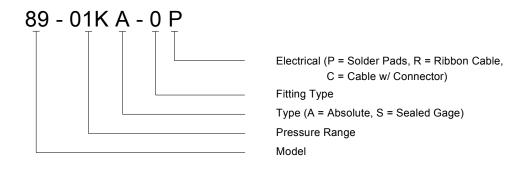


APPLICATION	SCHEMATIO

PAD /WIRE NO	FUNCTION
1	+□UT
2	-EX
3	+EX
4	-□UT
5,6	GAIN



ORDERING INFORMATION



The information in this sheet has been carefully reviewed and is believed to be accurate; however, no responsibility is assumed for inaccuracies. Furthermore, this information does not convey to the purchaser of such devices any license under the patent rights to the manufacturer. Measurement Specialties, Inc. reserves the right to make changes without further notice to any product herein. Measurement Specialties, Inc. makes no warranty, representation or guarantee regarding the suitability of its product for any particular purpose, nor does Measurement Specialties, Inc. assume any liability arising out of the application or use of any product or circuit and specifically disclaims any and all liability, including without limitation consequential or incidental damages. Typical parameters can and do vary in different applications. All operating parameters must be validated for each customer application by customer's technical experts. Measurement Specialties, Inc. does not convey any license under its patent rights nor the rights of others.