
## SX Series

# Low Cost Pressure Sensors



The SX Series of pressure sensors provide the lowest cost components for measuring pressures up to 150 psi. These sensors were specifically designed for use with non-corrosive, non-ionic media, such as air, dry gases, and the like. Convenient pressure ranges are available to measure differential, gauge, and absolute pressures from 0 to 1 psi (SX01) up to 0 to 150 psi (SX150).

The Absolute (A) devices have an internal vacuum reference and an output voltage proportional to absolute pressure. The Differential (D) devices allow application of pressure to either side of the diaphragm and can be used for gauge or differential pressure measurements.

This product is packaged either in SenSym ICT's standard low cost chip carrier "button" package, a plastic ported "N" package, or a metal TO5 Package with or without gel. All packages are designed for applications where the sensing element is to be integral to the OEM equipment. These packages can be o-ring sealed, epoxied, and/or clamped onto a pressure fitting. A closed-bridge fourpin SIP configuration is provided for electrical connection to the "Button" or "N" Package. The TO5 Package offers a 5-pin open-bridge configuration. A DIP Package is also available, which mounts on a PC board like a standard IC with through-hole pins. This extremely small size package enables the use of multiple sensors in a limited available space application.

Because of its high-impedance bridge, the SX Series is ideal for portable and low power or battery operated systems. Due to its low noise, the SX is an excellent choice for medical and other low pressure applications.

Contact your local SenSym ICT representative, the factory, or go to Sensym ICT's Web site at www.sensym-ict.com for additional details.

#### **APPLICATIONS**

Medical Instrumentation

Barometric Measurement

**Pneumatic Controls** 

Battery Powered Equipment

### **FEATURES**

Low Cost

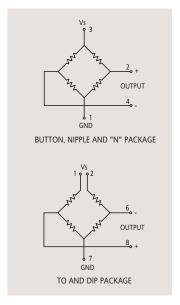
High-Impedance Bridge

Absolute and Differential (Gauge)

Low Noise

Low Power Consumption for Battery Power

# EQUIVALENT CIRCUITS





## SX Series

## PRESSURE SENSOR CHARACTERISTICS

## Maximum Ratings (For All Devices)

Supply Voltage, V<sub>S</sub> Temperature Ranges: +12 Vdc

Operating Storage

-40°C to +85°C -55°C to +125°C

Common-Mode Pressure Lead Soldering Temperature 150 psig

(2-4 Seconds)

250°C

## PERFORMANCE CHARACTERISTICS(1)

Characteristics	Min	Тур	Max	Unit
Zero Pressure Offset <sup>(5)</sup>	-35	-20	0	mV
Temperature Coefficient of Offset <sup>(6,9)</sup>	_	+4	-	μV/V/°C
Combined Pressure Non-Linearity and Pressure Hysteresis <sup>(3)</sup>	_	0.2	±0.5	%FSS
Long Term Stability of Offset & Span®	_	0.1	_	%FSS
Response Time <sup>(7)</sup>	_	100	-	μsec
Input Resistance	_	4.1	_	kΩ
Temperature Coefficient of Resistance <sup>(6,9)</sup>	+690	+750	+810	ppm/°C
Temperature Coefficient of Span (6,9)	-2550	-2150	-1900	ppm/°C
Output Resistance	_	4.1	-	kΩ
Repeatability <sup>(4)</sup>	_	0.5	-	%FSS

## SX PERFORMANCE CHARACTERISTICS(1)

Part Number	Operating Pressure (psi)	Sensitivity (mV/V/psi)	Full-Scale Span <sup>∞</sup> (mV)			Burst Pressure (psi)
		Тур	Min	Тур	Max	
SX01	0-1	4.0	15	20	25	20
SX05	0-5	3.0	50	75	100	20
SX15	0-15	1.5	75	110	150	45
SX30	0-30	0.75	75	110	150	90
SX100	0-100	0.3	100	150	200	150
SX150	0-150	0.15	75	110	150	200

<sup>\*</sup>Maximum Pressure above which can cause permanent sensor failure

## **ORDERING INFORMATION**

#### To order, use the following part number(s):

	Order Part Number						
Pressure Range	Button Package	Nipple Package	"N" Package	TO Package	DIP Package		
0 to 1 psid or psig	SX01D	SX01DP1	SX01DN	SX01GSO	SX01GD2, SX01DD4		
0 to 5 psid or psig	SX05D	SX05DP1	SX05DN	SX05GSO	SX05GD2, SX05DD4		
0 to 15 psia	SX15A	SX15AP1	SX15AN	SX15AHO	SX15AD2, SX15AD4		
0 to 30 psia	SX30A	SX30AP1	SX30AN	SX30AHO	SX30AD2, SX30AD4		
0 to 100 psia	SX100A	-	SX100AN	SX100AHO	SX100AD2, SX100AD4		
0 to 150 psia	SX150A	-	SX150AN	SX150AHO	-		
0 to 15 psid or psig	SX15D	SX15DP1	SX15DN	SX15GSO	SX15GD2, SX15DD4		
0 to 30 psid or psig	SX30D	SX30DP1	SX30DN	SX30GSO	SX30GD2, SX30DD4		
0 to 100 psid or psig	SX100D	-	SX100DN	SX100GSO	SX100GD2, SX100DD4		
0 to 150 psid or psig	SX150D	-	_	SX150GSO	-		

## **SPECIFICATION** NOTES (for all devices)

Note 1: Reference Conditions:  $T_A = 25^{\circ}C$ Supply  $V_S = 5 \text{ Vdc}$ Common Line Pressure = Pressure Applied to P1

Note 2: Full-Scale Span is the algebraic difference between the output voltage at full-scale pressure and the output at zero pressure. Full-Scale Span is ratiometric to the supply voltage.

Note 3: Pressure Hysteresis - the maximum output difference at any point within the operating pressure range for increasing and decreasing pressure. Pressure Non-Linearity the maximum deviation of measure output, at constant temperature (25°), from "best straight line" through three points (offset pressure, full-scale pressure, one-half full-scale pressure).

Maximum difference in Note 4: output at any pressure within the operating pressure range and the temperature range within 0°C to +70°C after: a) 100 temperature cycles, 0°C to +70°C

b) 1 million pressure cycles, 0 psi to Full-Scale Span

Note 5: The zero pressure offset is 0 mV Min, 20 mV Typ and 35 mV Max for part numbers SXxxxGD2 and SXxxxDD4.

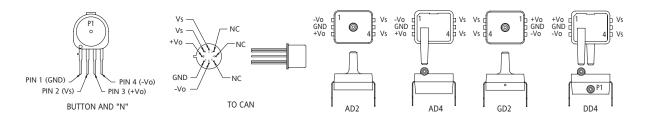
Note 6: Slope of best straight line fit from 0°C to 70°C. For operation outside this temperature range, contact factory for more information.

Response time for a 0 psi Note 7: to Full-Scale Span pressure step change, 10% to 90% rise time.

Long term stability over a Note 8: one year period.

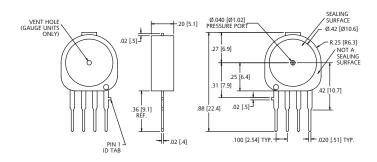
Note 9: This parameter is not 100% tested. It is guaranteed by process design.

## **ELECTRICAL CONNECTIONS**

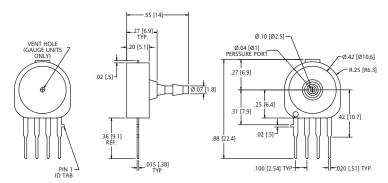


## **PACKAGE OUTLINES**

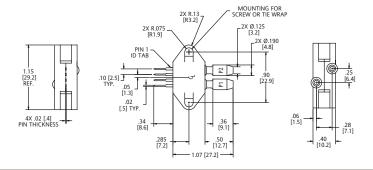
### **Button Package**



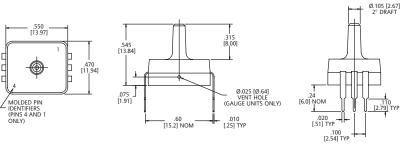
## Nipple Package



### **N Housing Package**



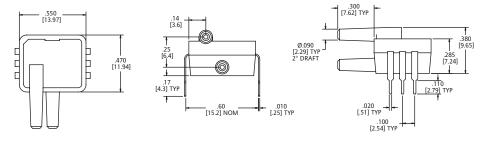
## D2 Dip Package



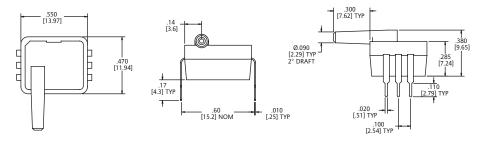
## **Low Cost Pressure Sensors**

## PACKAGE OUTLINES (con't)

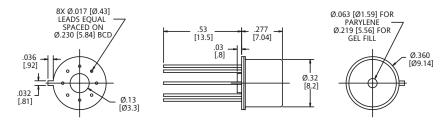
#### **DD4 Dip Package**



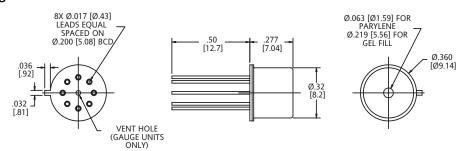
#### **AD4 Dip Package**



## **TO5 Package**



#### **TO39 Package**





1 408 954 6700 FAX: 408 954 9458 SenSym ICT 1804 McCarthy Bouley

1804 McCarthy Boulevard Milpitas, CA 95035 GENERAL DISCLAIMER: Invensys Sensor Systems reserves the right to make changes to its products and their specifications at any time, without prior notice to anyone. Invensys Sensor Systems has made every effort to ensure accuracy of the information contained herein but can assume no responsibility for inadvertent errors, omissions, or subsequent changes. Invensys Sensor Systems does not assume any responsibility for the use of any circuit or other information described within this document, and further, makes no representations of any kind that the circuit and information described herein is free of infringement of any intellectual property right or any other right of third parties. No express or implied licenses of any Invensys Sensor Systems intellectual property right is granted by implication or otherwise.