SCX Series

Precision Compensated Pressure Sensors



The SCX series sensors provides a very cost effective solution for pressure applications that require high accuracy over a wide temperature range. These internally calibrated and temperature compensated sensors were specifically designed to provide an accurate and stable output over a 0°C to 70°C temperature range. This series is intended for use with non-corrosive, non-ionic working fluids such as air, dry gases and the like.

Devices are available to measure absolute, differential and gauge pressures from 1 psi (SCX01) up to 150 psi (SCX150). The Absolute (A) devices have an internal vacuum reference and an output voltage proportional to absolute pressure. The Differential (D) devices allow application of pressure to either side of the pressure sensing diaphragm and can be used for gauge or differential pressure measurements.

The SCX devices feature an integrated circuit sensor element and laser trimmed thick film ceramic housed in a compact nylon case. This package provides isolation to external package stresses and has convenient mounting holes and pressure ports for ease of use with standard plastic tubing for pressure connection.

All SCX devices are calibrated for span to within $\pm 1\%$ and provide a very low zero pressure output of ± 300 microvolts maximum. Thus, for many applications, no trimming networks are required in the signal conditioning circuitry. If the application requires extended temperature range operation beyond 0°C to 70°C, two pins which provide an output voltage proportional to temperature are available for use with external circuitry.

The output of the bridge is ratiometric to the supply voltage and operation from any DC supply voltage up to +20V is acceptable.

Because these devices have very low noise and excellent temperature compensation, they are ideal for medical and other high performance applications. The 100 microsecond response time also makes this series an excellent choice for computer peripherals and pneumatic control applications.

Contact your local SenSym ICT representative, the factory, or go to Sensym ICT's Web site at www.sensym-ict.com for additional details.

APPLICATIONS

Medical Equipment

Computer Peripherals

Pneumatic Controls

HVAC

FEATURES

Precision Temperature Compensation

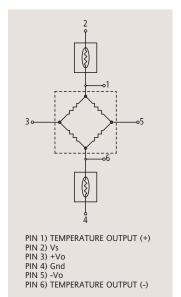
Calibrated Zero and Span

Low Noise

Small Size

High Impedance for Low Power Applications

EQUIVALENT CIRCUIT





PRESSURE SENSOR CHARACTERISTICS (all devices)

Maximum Ratings (For All Devices)

Supply Voltage, V_S +20Vdc Common Mode Pressure 50 psig Lead Soldering Temperature 250°C (2 to 4 seconds)

Environmental Specifications (For All Devices)

Temperature Range

Compensated 0°C to +70°C
Operating -40°C to +85°C
Storage -55°C to +125°C
Humidity Limits 0 to 100% RH, non-condensing

STANDARD PRESSURE RANGES (all devices)

Part Number	Operating Pressure	Burst Pressure*	Typical Full-Scale Span (FSS)
SCX01DN or DNC	0-1 psid	20 psid	18 mV
SCX05DN or DNC	0-5 psid	20 psid	60 mV
SCX15AN or ANC	0-15 psia	45 psia	90 mV
SCX15DN or DNC	0-15 psid	45 psid	90 mV
SCX30AN or ANC	0-30 psia	90 psia	90 mV
SCX30DN or DNC	0-30 psid	90 psid	90 mV
SCX100AN or ANC	0-100 psia	150 psia	100 mV
SCX100DN or DNC	0-100 psid	150 psid	100 mV
SCX150AN or ANC	0-150 psia	150 psia	90 mV
SCX150DN or DNC	0-150 psid	150 psid	90 mV

^{*} Maximum pressure above which causes permanent sensor failure.

SCX PRIME GRADE PERFORMANCE CHARACTERISTICS(1)

Characteristics	Operating Pressure	Sensitivity (mV/psi)	Full-Scale Span ⁽²⁾ (mV)		
	(psi)	Тур	Min	Тур	Max
SCX01DN	0-1	18.0	17.82	18.0	18.18
SCX05DN	0-5	12.0	59.4	60.0	60.6
SCX15AN or DN	0-15	6.0	89.1	90.0	90.9
SCX30AN or DN	0-30	3.0	89.1	90.0	90.9
SCX100AN or DN	0-100	1.0	99.0	100.0	101.0
SCX150AN or DN	0-150	0.6	89.0	90.0	91.0

SPECIFICATION NOTES (all devices)

- Note 1: Reference Conditions:
 Unless otherwise noted:
 Supply Voltage, V₅=12Vdc,
 T_A=25°C, Common Mode
 Line pressure=0 psig,
 Pressure Applied to Port B.
 For absolute devices only,
 pressure is applied to Port A
 and the output polarity is
 reversed.
- Note 2: Full-Scale Span is the algebraic difference between the output voltage at full-scale pressure and the output at zero pressure. Full-Scale Span is ratiometric to the supply voltage.
- Note 3: Pressure Hysteresis the maximum output difference at any point within the operating pressure range for increasing and decreasing pressure.

 Pressure Non-Linearity the maximum deviation of measure output, at constant temperature (25°C), from "best straight line" through three points (offset pressure, full-scale pressure, one-half full-scale pressure).
- Note 4: Maximum error band of the offset voltage and the error band of the span, relative to the 25°C reading.
- Note 5: Maximum difference in output at any pressure within the operating pressure range and the temperature within 0°C to +70°C after: a) 100 temperature
 - cycles, 0°C to +70°C b) 1 million pressure cycles, 0 psi to full-scale
- Note 6: Input resistance is the resistance between pins 2 and 4

span.

- Note 7: Output resistance is the resistance between pins 3 and 5.
- Note 8: Common Mode voltage of the output arms (Pins 3 and 5) for V_S=12Vdc.
- Note 9: Response time for a 0 psi to full-scale span pressure step change, 10% to 90% rise time.
- Note 10: Long term stability over a one year period.
- Note 11: Maximum zero pressure offset for absolute device is $0 \pm 500 \mu V$.

SCX PERFORMANCE CHARACTERISTICS, all ranges⁽¹⁾

Characteristics	Min	Тур	Max	Unit
Zero Pressure Offset ^{(1) (11)}	-300	0.0	+300	μV
Combined Pressure Non-Linearity and Pressure Hysteresis ⁽³⁾	_	±0.1	±0.5	%FSS
Temperature Effect on Offset (0°C to 70°C) ⁽⁴⁾	_	±100	±500	μV
Temperature Effect on Span (0°C to 70°C) ⁽⁴⁾	_	±0.2	±1.0	%FSS
Repeatability ⁽⁵⁾	_	±0.2	±0.5	%FSS
Input Resistance ⁽⁶⁾	_	4.0	_	kΩ
Output Resistance ⁽⁷⁾	_	4.0	_	kΩ
Common Mode Voltage®	5.8	6.0	6.2	Vdc
Response Time ⁽⁹⁾	_	100	-	μsec
Long Term Stability of Offset & Span ⁽¹⁰⁾	_	±0.1	_	mV

SCX C GRADE PERFORMANCE CHARACTERISTICS⁽¹⁾

Characteristics	Operating Pressure	Sensitivity (mV/psi)	Full-Scale Span ⁽²⁾ (mV)		
	(psi)	Тур	Min	Тур	Max
SCX01DNC	0-1	18.0	17.0	18.0	19.0
SCX05DNC	0-5	12.0	57.5	60.0	62.5
SCX15ANC or DNC	0-15	6.0	85.0	90.0	95.0
SCX30ANC or DNC	0-30	3.0	85.0	90.0	95.0
SCX100ANC or DNC	0-100	1.0	95.0	100.0	105.0
SCX150ANC or DNC	0-150	0.6	85.0	90.0	95.0

SCX C GRADE PERFORMANCE CHARACTERISTICS, all ranges⁽¹⁾

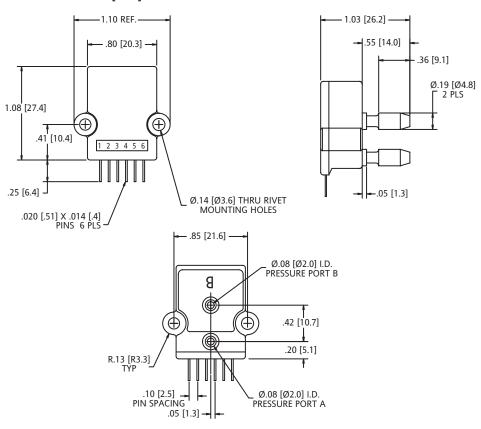
Characteristics	Min	Тур	Max	Unit
Zero Pressure Offset(1) (11)	-1	0.0	+1	mV
Combined Pressure Non-Linearity and Pressure Hysteresis ⁽³⁾	_	±0.1	±1.0	%FSS
Temperature Effect on Offset (0°C to 70°C) ⁽⁴⁾	_	±0.2	±1.0	mV
Temperature Effect on Span (0°C to 70°C) ⁽⁴⁾	_	±0.4	±2.0	%FSS
Repeatability ⁽⁵⁾	_	±0.2	±0.5	%FSS
Input Resistance ⁽⁶⁾	_	4.0	-	kΩ
Output Resistance ⁽⁷⁾	-	4.0	-	kΩ
Common Mode Voltage®	5.7-6.3	6.0	6.2	V _{DC}
Response Time ⁽⁹⁾	-	100	-	μsec
Long Term Stability of Offset & Span ⁽¹⁰⁾	_	±0.1	_	mV

SUNSTAR传感与控制 http://www.sensor-ic.com/ TEL:0755-83376549 FAX:0755-83376182 E-MAIL:szss20@163.com S C X Series

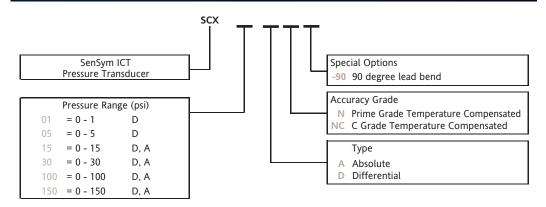
Compensated Pressure Sensors

PHYSICAL DIMENSIONS

Dimension in inches [mm]



ORDERING INFORMATION





1 408 954 6700 FAX: 408 954 9458

SenSym ICT 1804 McCarthy Boulevard Milpitas, CA 95035

www.sensym-ict.com

GENERAL DISCLAIMER: Invensys Sensor Systems reserves the right to make changes to its products and their specifications at any time, without prior notice to anyone. Invensys Sensor Systems has made every effort to ensure accuracy of the information contained herein but can assume no responsibility for inadvertent errors, omissions, or subsequent changes, Invensys Sensor Systems does not assume any responsibility for the use of any circuit or other information described within this document, and further, makes no representations of any kind that the circuit and information described herein is free of infringement of any intellectual property right or any other right of third parties. No express or implied licenses of any Invensys Sensor Systems intellectual property right is granted by implication or otherwise.